# A0 UV Printer Large Format Size



















CJ-R1610UV A0+ size large format 1610 uv printer is developed by Jucolor team for customer who need to print high qaulity picutes on any kind medias, need faster printing need and bigger printing size.Jucolor is a uv printer supplier

UV steel printer equipped with professional printing mainboard, Support 3D embossed effect printing, varnish glossy effect printing,

With 2-4 pcs EPSON 3200-U1, DX10, E1600 print heads, this printer can print White inks, cmyk,lc,lm color inks and varnish inks print one pass,


164\*115CM/164\*115cm/64.5\*45inchs print size can meet most cusotmer printing needs. 19 cm max print thickness also expands customers' business field

uv flatbed aluminum printer can print dreily PVC board, ceramic tile, glass, plastic, leather,metal, large format printer for plywood porcelain, pvc foam uv printer, ABS, acrylic, uv wooden boxes printer, marble, granite, paperboard





Printer Details:



Vacuum Adsorption Platform

164\*115 cm printing size of vacuum adsorption table with margin rule mark which can allow to print on the flexible media also, more productively.



Double Fixed Ball Screw

CJ A0 UV printer uses HI-WIN 13.5 cm double straight square rail on X axis which drive the carriage move more high precision.Long working hours, anti-defamation, anti-



## Printing Height

The height of the suitable material can be automatically adjusted by the software, and the printing can be 17 cm high



Ink Alarm System 500ML/Bottle

8-color ink cartridge design, makes the print effect is more realistic . The white ink circulation system work constantly keep white ink from sediment and last the lifespan of print head.



#### Automatic Cleaning & Protection Heads

Automatic print head wipe and keep wet system. Automatic flushing when power on and keep wet when off. Just for prevent print head clog during idle and after printing




#### HI-WIN Guide Rail On Y-axis

CJ A0 Plus with 2 pieces HI-WIN straight square & strong screw rail on Y-axis which makes printing smoother and




### Air Suction Pump

1610 uv printer is bigger printer, we use air suction pump for From Germany belt high precision and anti-friction.Well this printer's suction platfrom, so can sucked the printed medias strongly with mute system, it runs more silently



#### Printer head bracket

CJ A0 uv printer is 3 heads design, support DX10/XP600/ 4720 heads one pass printing for all color CMYK white varnich



# Metal Support On Z-axis

Strong/heavy duty frame made by cast aluminum alloy, ensuring the smooth running of the carriage and work

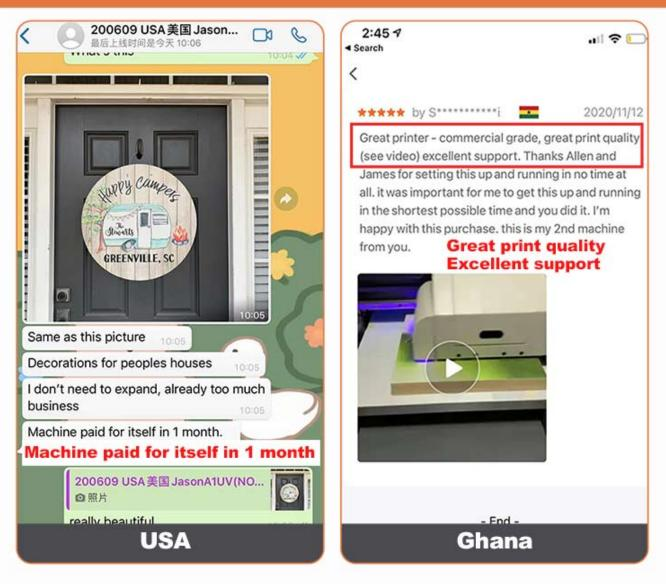


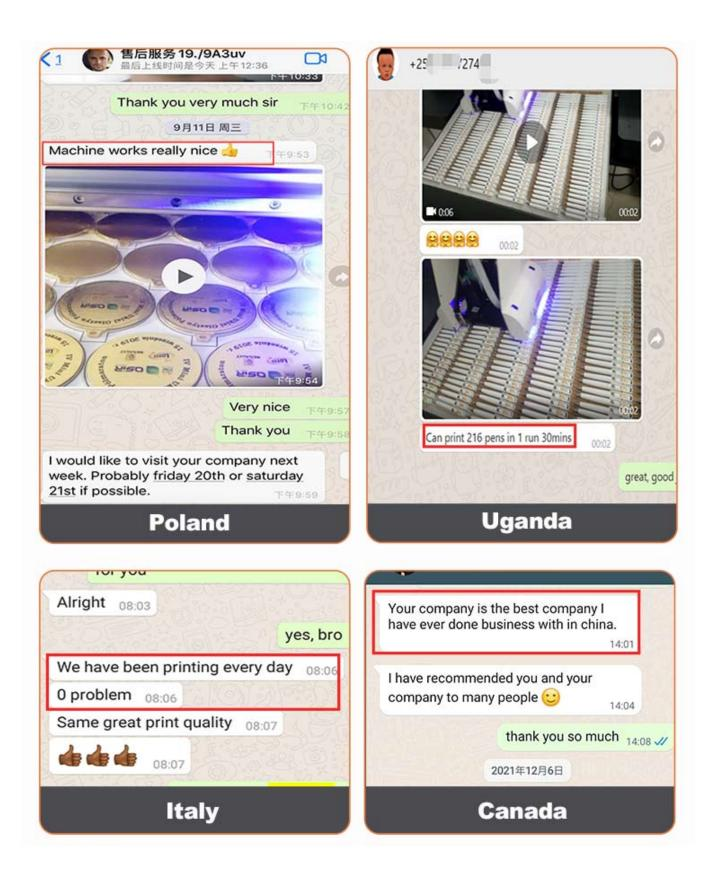
### CJ-R1610UV Igus Belt


protect lines and water pipes, no deformation for decades using

Model	CJ-R1610UV Large A0 UV Printer	
Print Head	3 pcs EPSON E1600/DX10/DX7/3200-U1 print	
	heads	
Max Printing	164*115 CM /64.5*45 Inches	
Printing Height	17 CM/6.9 Inches	
Inks Color	CMYK/CMYK,LC,LM+White +Varnish	
Printing Speed	17 m2/h (720*720dpi) or 12 m2/h (720*1440dpi)	
	or 8 m2/h (1440*1440dpi)	
Print Resolution	720dpi, 1440dpi, 2160dpi, 3200dpi	
Printing Materials	Pen, Phone Case, Glass, Plastic, Board, Leather,	
	Rubber, Lighter, Metal, Wood, Porcelain, PVC, ABS,	
	Acrylic, Aluminum, Ceramic Tile, Marble, Granite,	
	Paper etc.	
Printing Software	Maintop/ Photoprint	
Picture Mode	PSD/ TIFF/ BMP/ EPS/ JPG	
Computer System	Windows 7/Window 8/Window 10	
Date Interface	USB3.0 High Speed Interface Transfer System	
Power	50-60Hz, 1000-1500W,110 V/ 220 V	
Working Environment	Temperature 25-30°C; Humidity 40%~60%	
Machine Size	255*168*131 CM	
Package Size	270*185*157.5 CM	
Machine Weight	Net.480KG/Gross.580KG	

# **Customer Feedback**









OUR SERVICES & ADVANTAGES All lifetime services / Fast reply			
Free Sample Printing	Design Jigs for Your Products	Fast Leading Time in 3-10 Working Days	
Û	(a)	5	
High Quality Machine Professional System	Professional Tech Support from Manufacturer	OEM & ODM Service	
		SP	
BIERT - Service - Videos	Best Service One-by-One	v 0 p mativideos*	
	3 32	4	
5 52	6 7	8.1 82	
9 10	11 12	13 13.2	
14 15	16 17	17.2	
Service > Instal file YouTube A2 uv printer* Home	Jucolor uv printer	X Q	
Adjust print h CAUN4560 M Chan the prin Clean the prin Duily mainten Subscriptions How to adjust	PAYAL	Provide Change the print need damper Jacobr ns Jacobr ns Jacobr ns Jacobr ns	
How to adjust Ubrary How to Adjust History How to adjust How to Clean Watch later	Printer technology———Let our engineers show you how to do	3 How To Install Software (UV Printer) ? Jocolor Ins	



Product link : <u>https://www.colorjetindustry.com/a0-uv-flatbed-printer.html</u>